## Chitwood

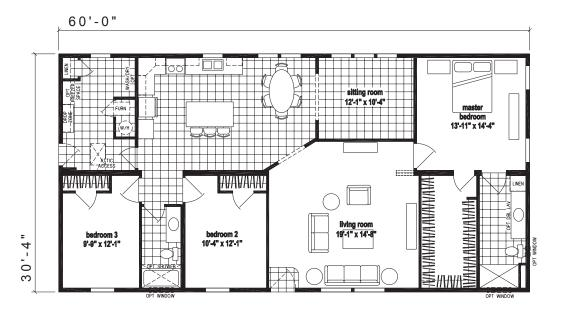
Prairie Dune Series

1,820 SQ. FT. (Approximate) 3 Bedroom, 2 Bath

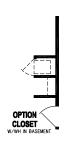


Last Updated: 8-16-23

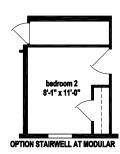
## OPTION SLIDING GLASS DOOR





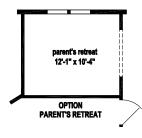




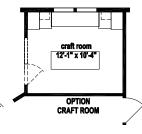




**CHAMPION HOMES CENTER** 315 W. Skyline Rd. Arkansas City, KS 67005









## FactoryHomes.com | 1-800-965-0347

IMPORTANT: Champion Homes reserves the right to modify, cancel or substitute products or features of this event at any time without prior notice or obligation. Pictures and other promotional materials are representative and may depict or contain floor plans, square footages, elevations, options, upgrades, extra design features, decorations, floor coverings, specialty light fixtures, custom paint and wall coverings, window treatments, landscaping, sound and alarm systems, furnishings, appliances, and other designer/decorator features and amenities that are not included as part of the home and/or may not be available at all locations. Home, pricing and community information is subject to change, and homes to prior sale, at any time without notice or obligation. ©2023 Champion Homes. All rights reserved.

MANUFACTURED BY:



l authorize Champion Hones Center to build my house, per this pla
---

X		
	Customer Signature/Date	